





CS4070 Companion Scanner

APPLE IOS COMMON CONFIGURATIONS

Default symbologies
HID Slave, Mobile/phone display enabled



IOS host, No data suffix Auto reconnect enable 15 minute sleep timeout



IOS host, No data suffix Auto reconnect enable No sleep timeout



IOS host, <ENTER> key suffix Auto reconnect enable 15 minute sleep timeout



IOS host, <ENTER> key suffix Auto reconnect enable No sleep timeout

ANDROID/WINDOWS COMMON CONFIGURATIONS

Default symbologies, HID security set to Low (for no PIN entry)
HID Slave, Mobile/phone display enabled



Android/Win, No data suffix Auto reconnect enable 15 minute sleep timeout



Android/Win, No data suffix Auto reconnect enable No sleep timeout



Android/Win, <ENTER> key suffix Auto reconnect enable 15 minute sleep timeout



Android/Win, <ENTER> key suffix Auto reconnect enable No sleep timeout



To toggle mute hold down trigger for 10 seconds



IOS Keyboard toggle when connected



Press and hold for "5 seconds (until it beeps) to enable discoverable mode & pair with a mobile device in slave mode



Enable Mobile Phone/ Display Mode



Firmware Version



Reset Factory Defaults



SSI



Mute Beeper



*Do Not Mute Beeper



Unpair



SPP



Enable Picklist



*Enable Auto-reconnect

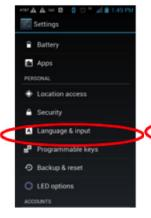


*Bluetooth HID Profile

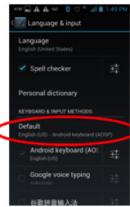
HOW TO ENABLE POP-UP KEYBOARD ON ANDROID DEVICES WITH CS4070

If the Android device keyboard does not appear when CS4070 is connected, try the steps below

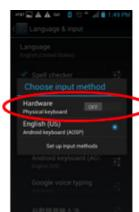
Go to settings and select "Language & Input"



Tap on "Default"



Slide Hardware Physical keyboard to "OFF"



Note — if the CS4070 disconnects, you may have to change this setting again (e.g. this may be only a temporary setting).



To temporarily unpair the scanner and host, press and hold the Bluetooth button for "3 seconds then release. The scanner will beep and the bluetooth indicator will stop flashing.

Auto reconnect is enabled by default, however, if auto reconnect is not enabled, you will have to re-pair with the device in order to re-connect!

When autoreconnect is enabled, the scanner automatically tries to reconnect to a remote device when a disconnection occurs that is due to the radio losing communication.

Sleep timer is set to a timeout of 14,400 seconds (4 hours) by default. If set to "no sleep timeout", the scanner will remain awake until the battery is depleted!

FOR MORE INFORMATION, VISIT WWW.ZEBRA.COM/123SCAN2



NA and Corporate Headquarters +18004230442 inquiry4@zebra.com Asia-Pacific Headquarters +65 6858 0722 contact.apac@zebra.com **EMEA Headquarters** zebra.com/locations mseurope@zebra.com

Latin America Headquarters +1 847 955 2283 la.contactme@zebra.com